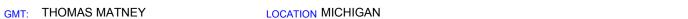


## MONTHLY MEMBERSHIP PROGRESS REPORT

District 11 A1

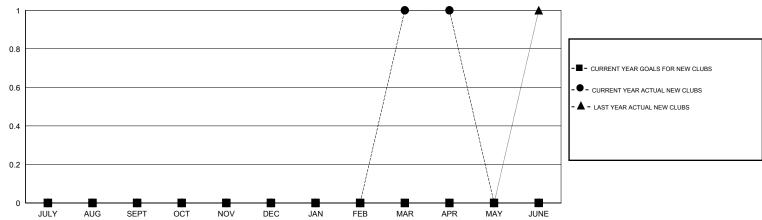
Results as of: 4/30/2016

GMT CA 1

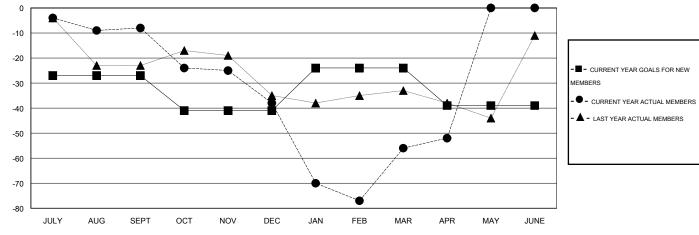


		Clubs			Members				
	RESU	LTS FOR 2015-2016	i		RESULTS FOR 2015-2016				
QUARTER	NEW CLUB GOAL	NEW CLUBS	DROPPED CLUBS	NET GAIN/LOSS	QUARTER	NEW MEMBER GOAL	CHARTER AND NEW MEMBERS ADDED	DROPPED MEMBERS	NET GAIN/LOSS
JULY/AUG/SEPT	0	0	0	0	JULY/AUG/SEPT	-27	19	27	-8
OCT/NOV/DEC	0	0	0	0	OCT/NOV/DEC	-14	21	51	-30
JAN/FEB/MAR	0	1	1	0	JAN/FEB/MAR	17	32	50	-18
APR/MAY/JUNE	0	0	0	0	APR/MAY/JUNE	-15	11	7	4

## GOALS AND ACTUAL NEW CLUBS CUMULATIVE







DROPPED CLUBS: 1  DROPPED MEMBERS		16 CLUBS OF 37 ADDED 1 OR MORE NEW MEMBERS	GENDER DISTRIBUTION           MALE         618 (66.03%)           FEMALE         318 (33.97%)	
DECEASED CLUB CANCELLED OTHER	12 34 89	CLICK HERE FOR HEALTH. ASSESSMENT DATA	FAMILY UNIT MEMBERS HEAD OF HOUSEHOLD	184 87
TOTAL	135		NON-HEAD OF HOUSEHOLD	97